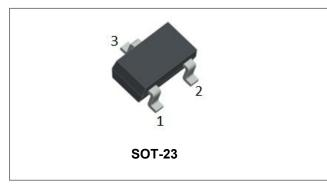


BAS16

Technical Data Data Sheet N0583, Rev. A

RoHS HF

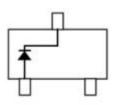
BAS16 SURFACE MOUNT FAST SWITCHING DIODE



Features

- High Conductance
- Fast Switching
- Surface Mount Package Ideally Suited for Automatic Insertion
- For General Purpose and Switching
- Plastic Material UL Recognition Flammability Classification 94V-O
- "-A" is an AEC-Q101 qualified device
- This is a Halogen Free Device
- All SMC parts are traceable to the wafer lot
- Additional testing can be offered upon request

Schematic & Pin Configuration



Mechanical Characteristics

- Case: SOT-23, Molded Plastic
- Terminals: Plated leads Solderable per MIL-STD-202, Method 208
- Polarity: See Diagram
- Weight: 0.008 grams(approx.)
- Mounting Position: Any
- Marking: A6

Maximum Ratings@T_A=25°C unless otherwise specified

Characteristic	Symbol	Limits	Units
Non-Repetitive Peak Reverse Voltage	V _{RM}	100	V
Peak Repetitive Reverse Voltage Working Peak Reverse Voltage DC Blocking Voltage	V _{RRM} V _{RWM} V _R	75	V
Forward Continuous Current(Note 1)	IF	300	mA
Average Rectified Output Current(Note 1)	lo	200	mA
Peak Forward Surge Current(Note 1) @t<1.0us	I _{FSM}	2.0	А
Power Dissipation(Note 1)	Pd	350	mW
Typical Thermal Resistance, Junction to Ambient Air	R _{0JA}	357	°C/W
Operating and Storage Temperature Range	TJ, TSTG	-65 to +150	°C

http://www.smc-diodes.com - sales@ smc-diodes.com •



Technical Data Data Sheet N0583, Rev. A

BAS16

RoHS HF

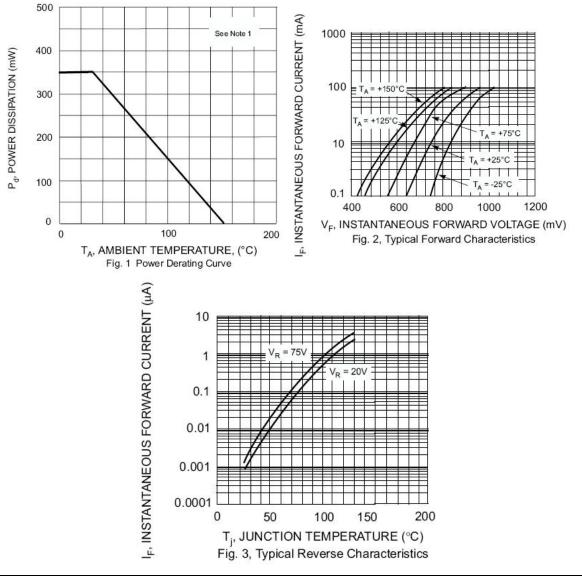
Electrical Characteristics @T_A=25°C unless otherwise specified

Characteristic	Symbol	Min	Max	Unit	Test Condition
Reverse Breakdown Voltage*	V _{(BR)R}	75	-	V	@I _{BR} =100uA
Forward Voltage*	VF	-	0.855	V	@I _F =10mA
Reverse Leakage Current*	I _R	-	1.0	uA	@V _R =75V
Junction Capacitance	Cj	-	2.0	pF	V _R =0V, f=1.0MHz
Reverse Recovery Time	t _{rr}	-	6.0	ns	$I_F=I_R=10mA$, $I_{RR}=0.1 \times I_R$, $R_L=100\Omega$

* Pulse width < 300 μ s, duty cycle < 2%

Note: 1. Device mounted on fiberglass substrate 40×40×1.5mm

Ratings and Characteristics Curves



China - Germany - Korea - Singapore - United States http://www.smc-diodes.com - sales@ smc-diodes.com -



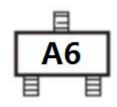
Technical Data Data Sheet N0583, Rev. A

Ordering Information

Device	Package	Shipping	
BAS16	SOT-23	3000pcs / reel	

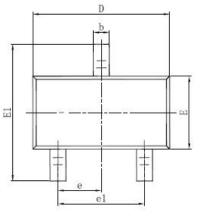
For information on tape and reel specifications, including part orientation and tape sizes, please refer to our tape and reel packaging specification.

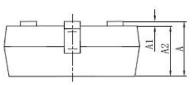
Marking Diagram

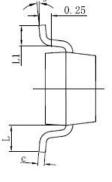


A6 = Marking Code

Mechanical Dimensions SOT-23

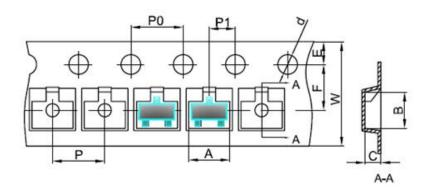






Millimet		neters	Inches	
SYMBOL	MIN.	MAX.	MIN.	MAX.
A	0.890	1.150	0.035	0.045
A1	0.000	0.100	0.000	0.004
A2	0.900	1.050	0.035	0.041
b	0.300	0.500	0.012	0.020
с	0.076	0.170	0.003	0.007
D	2.650	3.050	0.104	0.120
E	1.190	1.400	0.047	0.055
E1	2.100	2.550	0.083	0.100
е	0.950 TYP.		0.037 TYP.	
e1	1.780	2.050	0.070	0.081
L	0.550 REF.		0.022 REF.	
L1	0.300	0.500	0.012	0.020
θ	0°	8°	0°	8°

Carrier Tape Specification SOT-23



SYMBOL	Millimeters		
	Min.	Max.	
A	3.05	3.25	
В	2.67	2.87	
C	1.12	1.32	
d	1.40	1.60	
E	1.65	1.85	
F	3.40	3.60	
Р	3.90	4.10	
P0	3.90	4.10	
P1	1.90	2.10	
W	7.90	8.30	

• China - Germany - Korea - Singapore - United States •

• http://www.smc-diodes.com - sales@ smc-diodes.com •

BAS16

RoHS HF



Technical Data Data Sheet N0583, Rev. A



DISCLAIMER:

1- The information given herein, including the specifications and dimensions, is subject to change without prior notice to improve product characteristics. Before ordering, purchasers are advised to contact the SMC Diode Solutions sales department for the latest version of the datasheet(s).

2- In cases where extremely high reliability is required (such as use in nuclear power control, aerospace and aviation, traffic equipment, medical equipment, and safety equipment), safety should be ensured by using semiconductor devices that feature assured safety or by means of users' fail-safe precautions or other arrangement.

3- In no event shall SMC Diode Solutions be liable for any damages that may result from an accident or any other cause during operation of the user's units according to the datasheet(s). SMC Diode Solution assumes no responsibility for any intellectual property claims or any other problems that may result from applications of information, products or circuits described in the datasheets.
 4- In no event shall SMC Diode Solutions be liable for any failure in a semiconductor device or any secondary damage resulting from use

at a value exceeding the absolute maximum rating.

5- No license is granted by the datasheet(s) under any patents or other rights of any third party or SMC Diode Solutions.
6- The datasheet(s) may not be reproduced or duplicated, in any form, in whole or part, without the expressed written permission of SMC Diode Solutions.

7- The products (technologies) described in the datasheet(s) are not to be provided to any party whose purpose in their application will hinder maintenance of international peace and safety nor are they to be applied to that purpose by their direct purchasers or any third party. When exporting these products (technologies), the necessary procedures are to be taken in accordance with related laws and regulations..

http://www.smc-diodes.com - sales@ smc-diodes.com •